

Figure 5: CT scanned Lobster dataset with a translucent shell rendered in 0.26 seconds at 200^2 resolution




Figure 7: Silicon dataset flythrough showing translucent surfaces rendered in 0.29 seconds at 200^2 resolution

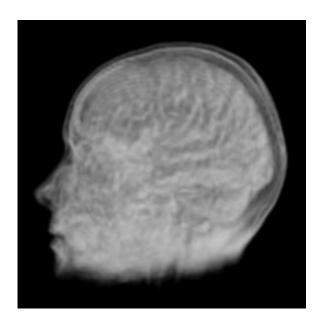


Figure 6: MRI scanned Head dataset showing internal brain structures rendered in 0.43 seconds at 200^2 resolution

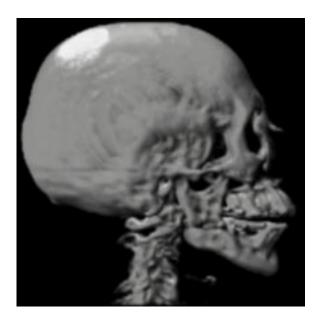


Figure 8: CT scanned Head dataset showing bone structures rendered in 0.44 seconds at 200^2 resolution